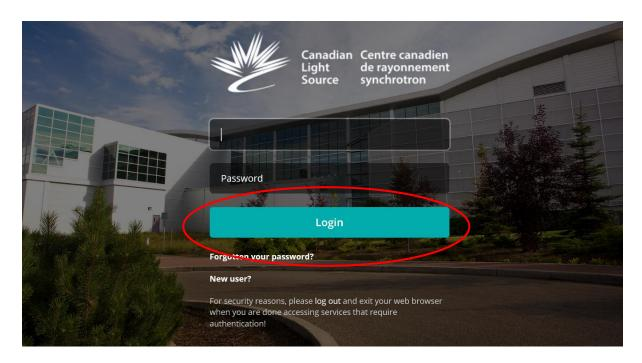
Create a new proposal

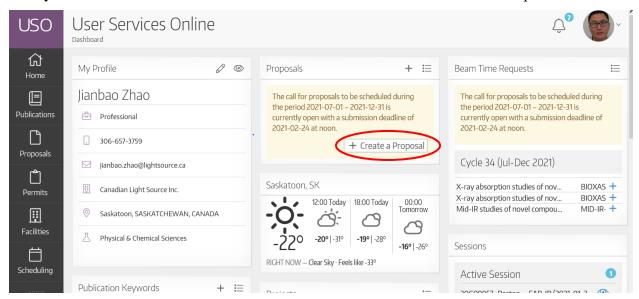
Dear CLS Users,

Please follow the steps below to create a new proposal for beamline Far-IR.

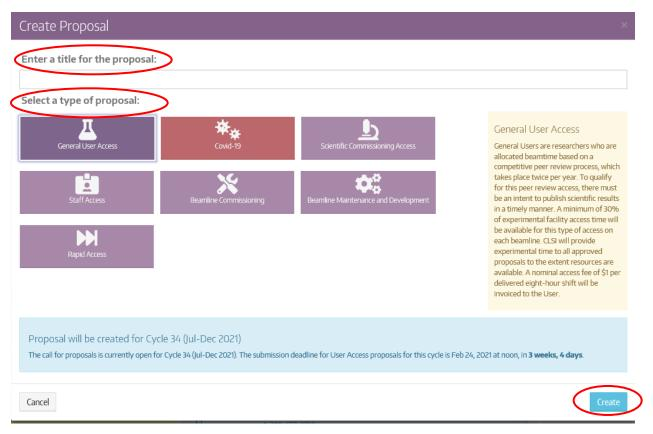
Step 1: During a call for proposals, you can create your new proposal through the CLS User Portal at here.



Step 2: On the Log On page above, put your username and enter your password. (If you don't know your username or password, contact <u>beamline staff</u>). Login to the CLS User Services Online. Now you should be able to see the USO dashboard below. Click "+ Create a Proposal" icon.



Step 3: Now you should see a new pop-up "Create Proposal" form. Fill in all the required information in the box and then create your new proposal.



Please do not hesitate to let us know if you meet any problems, questions or comments.